

# University of Connecticut

Carbon Reduction Working Group
Meeting #9

April 2023



#### **Agenda**

- GHG Data, Tracking and GHG Summary Status
- Facilities Website Update
- Updates/Open Discussion



#### **GHG Data – EE Project List Snapshot**



EE#	Campus	Project Name	Utility	Utility project number	Annual Savings (kWh)	Savings (kW)	Annual Savings (CCF)	Estimated MMbtu Savings (MMbtu)		Estimated carbon saved (metric ton)	Estimated cost of metric ton of carbon saved (\$)
22-007	Storrs	Torrey Life Science Greenhouse Insulation	CNG	TX9d			8,988		\$ -	49.52	\$ 534.27
22-017	Storrs	CO-GEN Plant - Air Compressor with VFD Replacement	Eversource	CT22P01372738	117,936	14.18		402.41	\$ 61.91	69.69	\$ 357.51
22-026	Storrs	Gentry Building LED Retrofit	Eversource	CT22P01571287	145,643	18.17		496.95	\$ 443.61	86.06	\$ 2,561.52

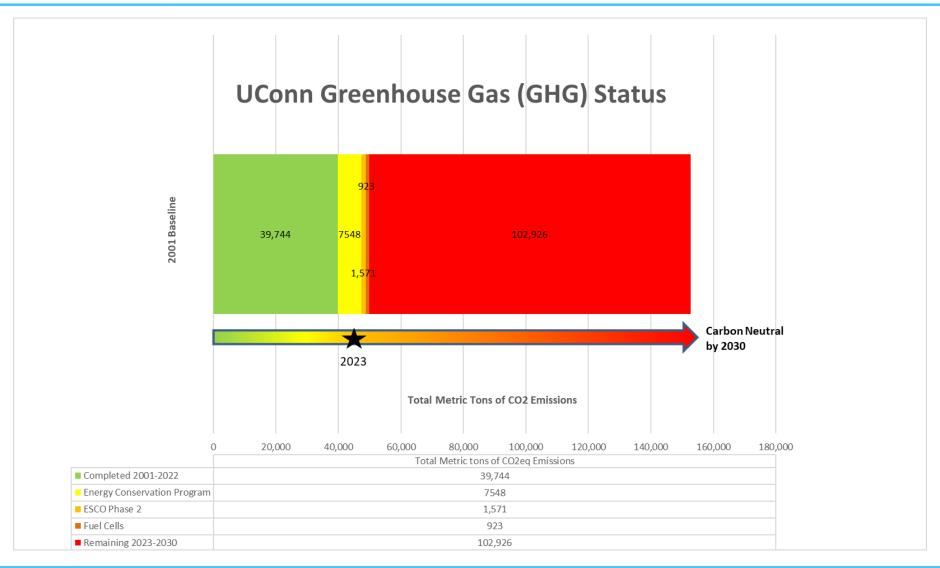
## **Greenhouse Gas Emissions Summary Snapshot**



	Greenhouse G	Gas Emissions Summary				I
Greenhouse Gas Reduction Targets	2001 Baseline GHG Emissions (Metric Tons):	152,712				
Greenhouse das Reduction Targets	100% of 2001 Baseline (Metric Tons):	152,712	112,968	needed to achieve	100% by 2030	
		Time Period Emissions (Metric Tons)				
Summary	ľ	2001-2022 2023-2030				
Totals (Metric Tons)		(39,744)	(42,734)			
Cumulative Totals			(82,478)			
Percent Reduction/Increase		-26.03%	-54.01%			
Emission reductions needed to achieve net zero g	20,232					
Project Description	Time Period Emissions (Metric Tons)		Estimated Project	Ave. Net Costs/ ton of	MT/MW Equivalent	
		2023-2025	2026-2030	Costs	Reduction	
On-Going Projects						I
Impact of Natural Gas Curtailment	Up to 5 days at 190 metric tons net increase per day	950				
Lighting and Controls (Projects not covered under SLED. On-going)	Energy Savings (Estimated)	(962)	(962)	\$988,602	\$1,028	(1)
SLED Lighting Projects (on-going)	Energy Savings (Estimated)	(2,486)	(2,676)	\$25,274,474	\$2,258	(6)
Conversion of Light Duty Vehicles to Hybrid or Electric (On-going)	Energy Savings (Estimated)	(173)	(518)	\$7,050,000	\$40,816	(0.8)
ASHRAE Audit Building Improvements	Energy Savings (Estimated)	(1,335)	(1,335)	\$66,227		(3)
Other ECM's (On-Going)	Energy Savings (Estimated)	(2,592)	(2,592)	\$61,928	\$4,184	(3.05)

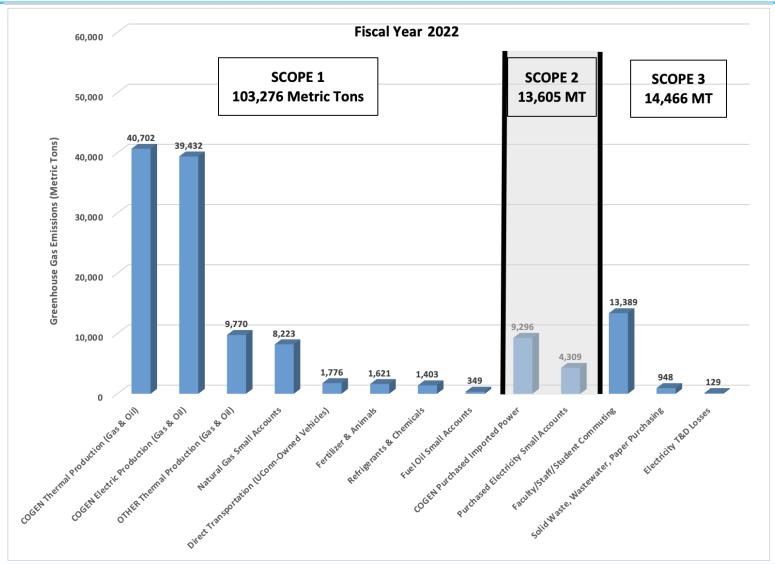
## **GHG Summary Status**





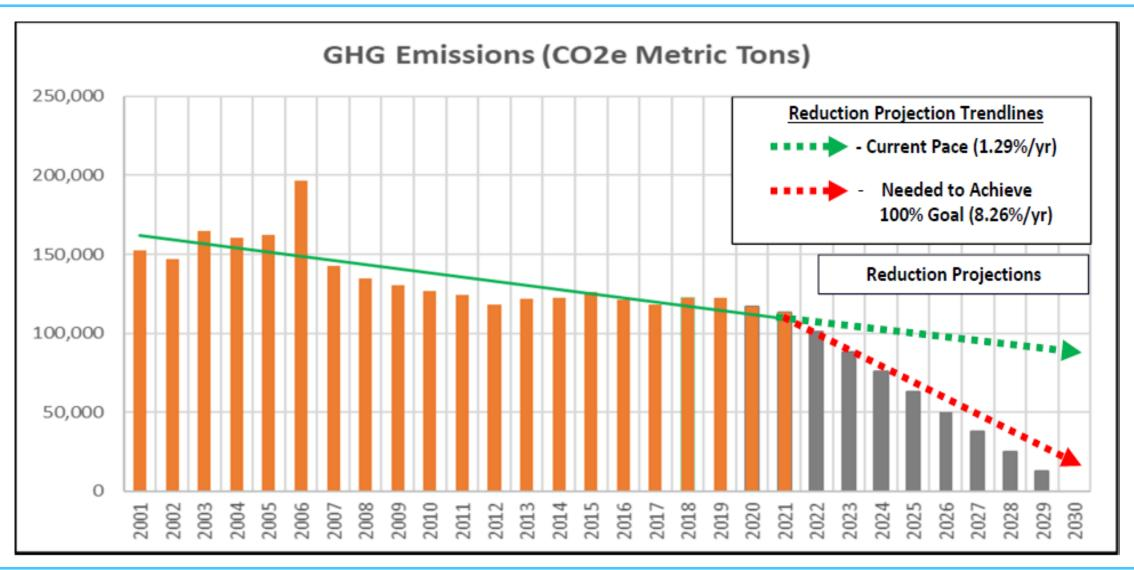
#### **Greenhouse Gas Emissions Breakdown by Scope**





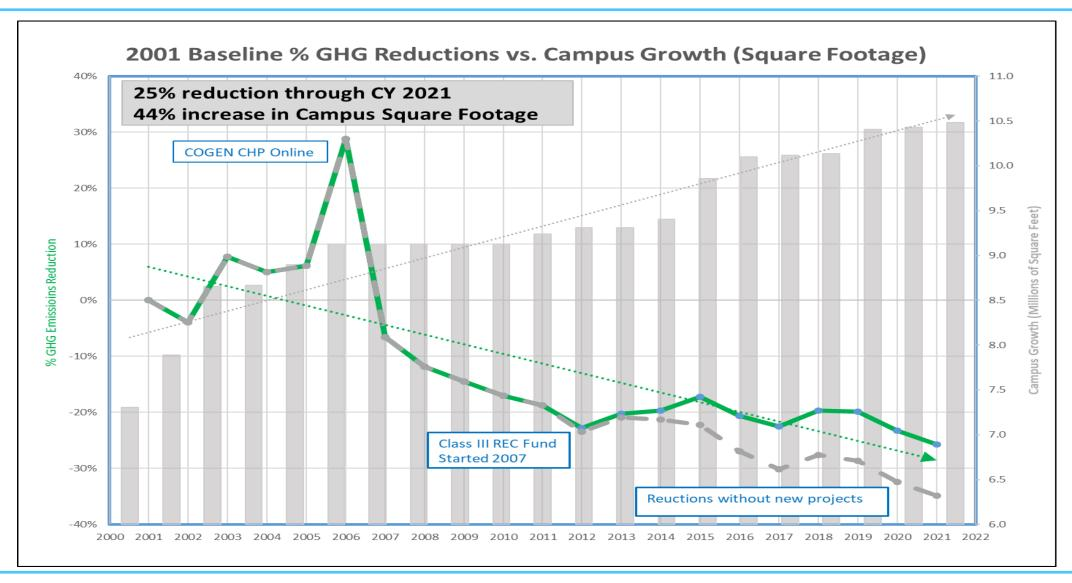






#### **UConn GHG Emissions Reductions to Date**





#### **Website Updates**



 https://president.uconn.edu/communications/carbon-reductionworking-group/

 https://fo.uconn.edu/departments/facilities-energy-services/energyconservation/



#### **Ongoing Project Updates**



- SUP Tour April 12<sup>th</sup>
- Last Carbon Neutral Coffee Talk 4/20
- Next Meeting Topic :
  - Last meeting Recap of the Spring Semester 4/28





# Open Discussion

